### Appendix C: Specifications

# 6912 Specifications System

System Type: Two-way, full-range loudspeaker Frequency Range (-10 dB): 49 Hz to 18 kHz Sensitivity (1W @ 1m): 99.9 dB SPL Nominal Impedance: 8 ohms

Power Handling: 250 watts continuous

500 watts program

#### **Transducers**

Low Frequency: 12 in/305 mm woofer, vented High Frequency: 1 in/25 mm tweeter,

### **Physical**

Input Connectors: One 1/4" TS jack,

one Speakon jack, paralleled

Enclosure: Wood with textured black

PVC vinyl covering

Dimensions:

Height: 25.6 in/65.1 cm
Width: 17.8 in/45.1 cm
Depth: 15.6 in/39.6 cm
Weight: 49 lb/22 kg
Mounting: Pole-mountable

## 6915 Specifications System

System Type: Two-way, full-range loudspeaker Frequency Range (-10 dB): 47 Hz to 18 kHz Sensitivity (1W @ 1m): 101.1 dB SPL Nominal Impedance: 8 ohms

Power Handling: 300 watts continuous 600 watts program

#### **Transducers**

Low Frequency: 15 in/381 mm woofer, vented High Frequency: 1 in/25 mm tweeter,

### **Physical**

Input Connectors: One 1/4" TS jack,

one Speakon jack, paralleled

Enclosure: Wood with textured black

PVC vinyl covering

Dimensions:

 Height:
 28.1 in/71.4 cm

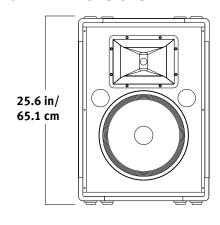
 Width:
 17.8 in/45.1 cm

 Depth:
 15.6 in/39.6 cm

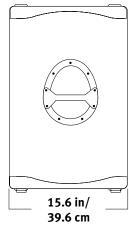
 Weight:
 51 lb/23 kg

 Mounting:
 Pole-mountable

### **6912 Dimensions**

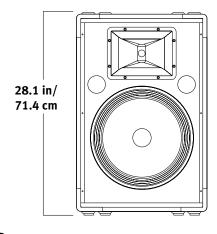


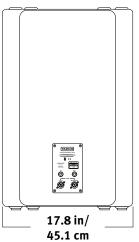


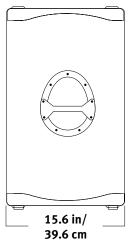




### **6915 Dimensions**









12

# **6925 Specifications System**

System Type: Two-way, full-range loudspeaker Frequency Range (–10 dB): 51 Hz to 18 kHz Sensitivity (1W @ 1m): 102.9 dB SPL Nominal Impedance: 8 ohms

Power Handling: 600 watts continuous 1200 watts program

### 6918s Specifications System

System Type: Subwoofer
Frequency Range (-10 dB): 37 Hz to 220 Hz
Sensitivity (1W @ 1m): 98.3 dB SPL
Nominal Impedance: 8 ohms

Power Handling: 450 watts continuous 900 watts program

### **Transducers**

Low Frequency: Two 15 in/381 mm woofers, vented High Frequency: 1 in/25 mm tweeter,

### Physical

Input Connectors: One 1/4" TS jack,

one Speakon jack, paralleled

Enclosure: Wood with textured black

PVC vinyl covering

Dimensions:

Height:43.9 in/111.5 cmWidth:16.8 in/42.5 cmDepth:15.6 in/39.6 cmWeight:75 lb/34 kg

### **Transducers**

Low Frequency: 18 in/457 mm woofer, vented

### **Physical**

Input Connectors: One 1/4" TS jack,

one Speakon jack, paralleled

Enclosure: Wood with durable black paint

Dimensions:

 Height:
 23.9 in/60.7 cm

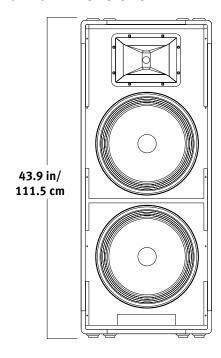
 Width:
 20.3 in/51.4 cm

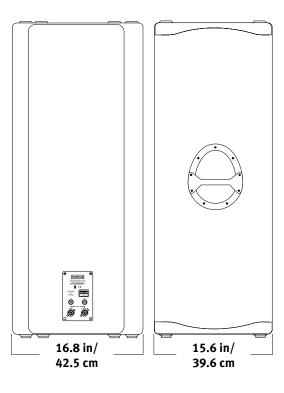
 Depth:
 21.3 in/54.0 cm

 Weight:
 70 lb/32 kg

 Mounting:
 Pole-mount on top

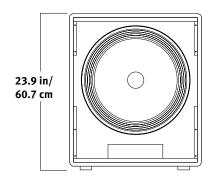
### **6925 Dimensions**



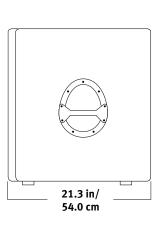


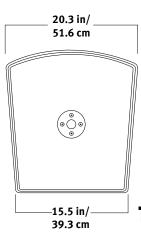


### **6918s Dimensions**









13